

Good Life. Great Mission.

DEPT. OF HEALTH AND HUMAN SERVICES

State of Nebraska DHHS-Division of Developmental Disabilities

Quarterly Provider Incident Report Guidelines

Implementation Date: 7/28/17

Purpose

These directions are for completing Provider Quarterly Incident Reports consistent with Nebraska's Division of Developmental Disabilities (DDD) regulations and Medicaid Home and Community-Based Services (HCBS) Waiver guidelines:

- Nebraska Administrative Code Title 404 Regulations, 4-008.01, Section 5d: An aggregate report of incidents must be submitted to the Department on a quarterly basis. Each report must be received by the Department no later than 30 days after the last day of the previous quarter. The reports must include a compilation, analysis, and interpretation of data, and include evidentiary examples to evaluate performance that result in a reduction in the number of incidents over time.
- HCBS Waivers Appendix A, Section 7, b.i. (A.7.b.i.) and Appendix G-Quality Improvement: Health and Welfare, Section b.i. (G.b.i.): Quarterly, providers submit a report to DDD detailing the incidents in the quarter and actions taken both on a participant and provider wide level to address the issue and to decrease the likelihood of future incidents. A summary of all the incidents and of the providers efforts are compiled into a report reviewed quarterly by the Quality Improvement Committee (QIC). The QIC determines the need for systemic follow-up and additional areas requiring probing and/or DDD management intervention.

All agency providers are expected to complete reports consistently, as outlined in the schedule and directions below, to demonstrate their compliance with state and federal regulations by improving the services they provide.

Quarter:	Quarter Data:	Quarterly Report Due Date:
1 st Quarter	January – March	April 30 th
2 nd Quarter	April – June	July 30 th
3 rd Quarter	July – September	October 30 th
4 th Quarter	October - December	January 30 th

Directions

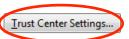
- 1. Log on to Therap.
- 2. Open the Provider Report template in Therap.
- 3. Within the template, enter the provider name (Within the space provided and the footer), the reporting quarter, and the start/end dates of the quarter.
- 4. Select Agency Reports from the Dashboard page.
- 5. Go to the Report Library.
- 6. Type GER into the Report Name, then press the Search Tab.
- 7. Click on GER Report-Management Summary
- 8. In the Event Start date section, enter the first day of the Quarterly Reporting Period.
- 9. In the Event End Date, select the last date of the Quarterly Reporting Period.
- 10. Export to Excel
- 11. Select Enable Editing
- 12. Save the Excel report to your folder. NOTE: Go to Step *20 if you choose to develop the graphs manually. Go to Step 23b if there were no high notification GERs for the quarter.
- 13. NOTE: Prior to completing steps 15-19 to run a Macro to auto-populate the graphs, you must first adjust your trust settings in Excel by clicking the File tab, then selecting Options, Trust Center, Trust Center Settings, Macro Settings, then if allowed by our agency, select Disable all macros with notification and click OK.

	🚗 🔏 Cut
Ρ	Paste Vir Format F
_	Clipboard Options
Exce	el Options
	General
	Formulas
	Proofing
:	Save
	Language
	Advanced
	Customize Ribbon
	Quick Access Toolb
	Add-Ins
	Trust Center

Trust Center

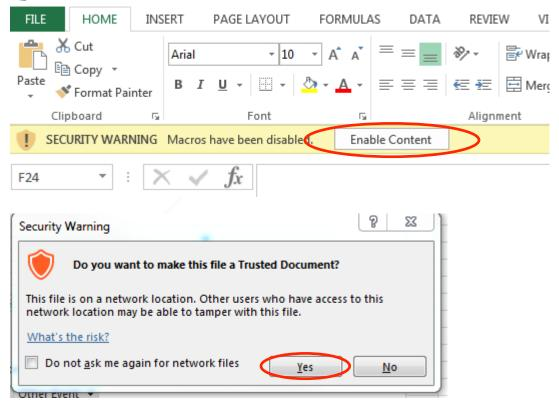
Microsoft Excel Trust Center

The Trust Center contains security and privacy settings. These settings help keep your computer secure. We recommend that you do not change these settings.



Trusted Publishers	
	Macro Settings
Trusted Locations	Disable all macros without notification
Trusted Documents	Disable all macros with notification
Trusted App Catalogs	 Disable all macros except digitally signed macros
Add-ins	Enable all macros (not recommended; potentially dangerous code can run)
ActiveX Settings	Developer Macro Settings
Macro Settings	Trust access to the VPA project chiest model
Protected View	Trust access to the <u>VBA</u> project object model
Message Bar	
external Content	
File Block Settings	
Privacy Options	

- 14. This setting will allow you to be notified each time the Macro Report is viewed, so you can confirm the report is a trusted source.
- 15. In Therap, open the spreadsheet titled "Provider Report Macro".
- 16. Enable Content to open the folder and select Yes to trust the Macros.
- 🗵 🔒 ち・ ご・ 🕫



17. From the Home Tab of the Excel Ribbon of the Therap data report you ran in steps 7-12, Click on the View tab.

- 18. Click on the Macros tab and select View Macros. NOTE: For earlier versions of Excel you will complete these steps from the Developer Tab by Clicking Options from the File tab. Select Customize Ribbon in the left pane, and then click the Developer check box under Main Tabs on the right side of the dialog box. Click OK.
- 19. Select Macro Data 2.xls Provider report and click on the Run tab.
- 20. The quarterly incident data will auto-populate the graphs.

NOTE: Instead of running the Macros, you may also create your own pivot graphs. From the Insert Tab, Separately, insert Pivot Charts (Sheets 1-3) and a Pivot Table (Sheet 4) into your data Spreadsheet:

Piv Ta	mmended Ta otTables bles • : X	ble Pict	Illu	4 Sma	rtArt	🛍 Store 🎝 My Apps	 Bing Peop Add-ins 		Recommen Charts	ded 3 - 3	- îli	PivotChart Line Column Win/ Loss Slicer Timeline Hyperlink Box & Footer	Equation - Symbol Symbols
Α	В	c	D	E	F	G	Н	Ι	J	K	L	M N O P Q R S T	U
Y F Stat Not	fields b ILTERS us ificatio	etwe	en ar	eas be	OLUN				rag fie FILT Status	elds bei TERS	twee		
Eve	tOWS nt Type er Even		• •		ALUE	For	•		E RO [\] Progra	WS am Na.	•	 ∑ VALUES Count of For ▼ 	

Sheet3 / Pivot Chart		Sheet4 /PIVOT TABLE 1***:				
Drag fields between a	reas below:	▼ FILTERS	III COLUMNS			
 ▼ FILTERS Status ▼ Notification ▼ 	III COLUMNS	Status Notification				
		ROWS	Σ VALUES			
	Σ VALUES	Individual La 🔻	Count of For 🔻			
Individual La 🔻	Count of For 🔻	Individual Fir 🔻				
	·,	Event Type 🔻				
		Other Event 🔹				

**After clicking and dragging the information from the Pivot fields, Status is filtered to exclude deleted events, Notification level is filtered to include only High notification events. Count of Forms is Form ID.


- 21. Copy and Paste the graphs from sheets 1-3 into the Provider Report template. The graph from sheet 4 will not be pasted into the report, but can be used as you analyze the data.
- 22. In Section 1, Data Compilation, review the data graphs.
- 23. In Section 2, labeled Provider and Participant Data Analysis and Action Plans to address Incident Reduction or Systemic Patterns, please type or write requested information for each shaded blank section of the incident categories requiring analysis. (The tab button should be used when going to each blank section.) To enhance your analysis, you can right click on any digit within the Excel report (see first screen-shot below) to view all data for the chosen area to analyze if there are any trends or systemic patterns.

	А	В	С	
1	Status	(Multiple Items)	í	
2	Notification Level	(Multiple Items)	r	
3				
4	Count of Form ID			
5	Event Type 💌	Other Event 💌	Total	
6	■Injury	N/A	4	
7	Injury Total		4	
8	■ Other	Hospital	3)
9		Law Enforcement Involvement	1	
10		Sensitive Situation	1	
11		Serious Illness	1	
12	Other Total		6	
13	Grand Total		10	
14				
15				
16				
17				

🕅 🔒 🐬 🗟 ÷ 🕫			GER_Report	Managemer	nt_Summary [Read-Onl	y] [Compatibility Mode] - Excel		
FILE HOME INSE	RT PAGE LAYOUT	FORMULAS DATA	REVIEW VIEW						
Cut	Arial - 10 -		🖓 🔹 📑 Wrap Te	d G	ieneral	Ŧ	F 📝 📝		×
Paste 💉 Format Painter	B I U - D-	• <u>A</u> • = = = •	🗄 🗮 🔛 Merge 8	Center 🝷	\$ - % ,	00. 0. → 0.€ 00.	Conditional Format as Cell Formatting • Table • Styles •	Insert Dele	te Format
Clipboard 🕞	Font	Fa	Alignment	G.	Number	E.	Styles	Cel	ls
H2 🔻 : 🗙	H2 • : $\times \sqrt{f_x}$ GER-JARVIS-F994W3VRDZA6U								
A	В	С	D	Е	F	G	Н	1	J
1 Individual Last Name	Individual First Name	Individual ID Number	Program Name	Program ID	Site Name	Site ID	Form ID	Status	Event Dat
2 Brown	Jonathan		Residential				GER-JARVIS-F994W3VRDZA6U	Approved	07-07-201
3 Brown	Jonathan		Residential				GER-JARVIS-F9K4PZZVCPKTT		07-13-201
4 Bror	Jonathan		Residential				GER-JARVIS-F9Z4PE8YT4M6N	Approved	07-31-201
5									

- a. After clicking on the incident entry number for the quarter within the spreadsheet, separately, review the Program/Site, Individual Last Name, Individual First name, Event Date, Other Summary, What happened before incident, Event Day, Event Time, columns to analyze if any trends or systemic patterns exist.
- b. NOTE: <u>Alphabetical sections B-T needing no analysis, as described in the table for the event category,</u> <u>should be deleted and removed from your Provider Report</u>. Systemic issues may include:
 - 1. A single incident caused by employee actions or inactions,
 - 2. or repeated incidents impacted by procedures, limitations, or protocols.

Category boxes can be deleted, see screenshot below, by placing your cursor in the box, right clicking on the small square appearing to the left upper corner of the box, then delete the table.



24. Areas asking for analysis within Section 2 will include:

a.							
Analysis	<u>:</u>						
Item:	Ch	Check all reasons for the additional analysis: If checked, explain reason(s):					
1		There were three or more incidents for					
		the quarter.					
2		A participant had three or more incidents.					
3		This quarter's total exceeded the prior					
		provider or participant total.					
4		There were systemic issues.					

Check and describe reason(s) for additional analysis. Examples of possible reasons include, but are not limited to:

- The number of GER events exceeded the amounts listed within the template.
- The number of incidents increased from the prior quarter.
- The participant had (team-defined) number of incidents this quarter.
- There was a provider-wide problem causing an increase.

List the specific nature or type of incidents.

b.

Action Plan to address Incident Reduction or Systemic patterns:

Explain, in detail, action plans that will be taken or already taken to address incidents for the participant or provider, or list why additional action plans should not be implemented to address the analysis of the incidents:

List action plans that will be taken or already taken to address incidents or systemic patterns for the participant or provider. Possible examples may include:

- The team met for one participant and decided to revise his bus schedule times.
- The program will increase training and on-site assistance for staff this quarter.
- Increased on-site assistance and training for staff during incidents to increase the autonomy of the staff and improve their ability to manage maladaptive behaviors at the initial stage to prevent full participant escalation.
- Every employee will receive a refresher Behavioral Intervention course, which teaches nonviolent crisis prevention.

This section may also include the reason(s) why additional actions to address the incident category should not be implemented to address the incidents. Possible reasons include, but are not limited to:

- A participant left the provider's service.
- Actions are not necessary because the number of incidents decreased significantly this quarter.
- No systemic trends were noted with the incidents.
- A. High Notification GER Overview: Complete the template by filling in the shaded sections with the requested information.

This quarter th	ere were	high notification level General Event Reports (GERs), which					
included	high leve	l incidents and	participants.	In comparison, there were			
High Notification	on GERs th	e prior quarter.					

B. AWOL/Missing Person Incidents: Include additional analysis if there were three or more incidents for the quarter, a participant had three or more incidents, this quarter's total exceeded the prior provider or participant total, or if there were systemic issues. In column 2, document the reason for your analysis, then in the last column, describe specifically what occurred this quarter.

Analysis:								
Item:	Che	Check all reasons for the additional analysis: If checked, explain reason(s):						
1		There were three or more incidents for						
		the quarter.						
2		A participant had three or more incidents.						
3		This quarter's total exceeded the prior						
		provider or participant total.						
4		There were systemic issues.						

After clicking on the incident entry number for the quarter within the spreadsheet, see step 23, review the Other Summary and What happened Before Incident columns and fill in the shaded sections with the number of GER events:

incidents involved missing persons, and involved participants leaving supervision.

Action Plan to address Incident Reduction or Systemic Patterns:

Explain, in detail, action plans that will be taken or already taken to address incidents for the participant or provider, or list why additional action plans should not be implemented to address the analysis of the incidents:

C. Assault incidents: Include additional analysis if there were thirteen or more incidents for the quarter, a participant had six or more incidents, this quarter's total exceeded the prior provider or participant total, or if there were systemic issues. In column 2, document the reason for your analysis, then in the last column, describe specifically what occurred this quarter.

Analysis:								
Item:	Che	Check all reasons for the additional analysis: If checked, explain reason(s):						
1		There were thirteen or more incidents for						
		the quarter.						
2		A participant had six or more incidents.						
3		This quarter's total exceeded the prior						
		provider or participant total.						
4		There were systemic issues.						

After clicking on the incident entry number for the quarter within the spreadsheet, see step 23, review the Altercation, Individual Involvement, Other Summary and What happened before incident columns and fill in the shaded sections with the number of GER events:

consisted of peer to peer-related assaults.
of the assault incidents involved participants aggressing toward employees
who sought medical attention.

Action Plan to address Incident Reduction or Systemic patterns:

Explain, in detail, action plans that will be taken or already taken to address incidents for the participant or provider, or list why additional action plans should not be implemented to address the analysis of the incidents:

D. Altercation incidents: Include additional analysis if there were three or more incidents for the quarter, a participant had two or more incidents, this quarter's total exceeded the prior provider or participant total, or if there were systemic issues. In column 2, document the reason for your analysis, then in the last column, describe specifically what occurred this quarter.

Analysis:					
Item:	Check all reasons for the additional analysis:		If checked, explain reason(s):		
1	There were three or more incidents for				
		the quarter.			
2		A participant had two or more incidents.			
3		This quarter's total exceeded the prior			
		provider or participant total.			
4		There were systemic issues.			

After clicking on the incident entry number for the quarter within the spreadsheet, see step 23, review the Altercation, Individual Involvement, Other Summary and What happened before incident columns and fill in the shaded sections with the number of GER events:

consisted of peer to peer related incidents
 of the assault incidents involved altercations with someone other than another participant.

Action Plan to address Incident Reduction or Systemic patterns:

Explain, in detail, action plans that will be taken or already taken to address incidents for the participant or provider, or list why additional action plans should not be implemented to address the analysis of the incidents:

E. Complaints and/or possible litigation incidents (abuse/neglect/exploitation): Include additional analysis if there were any incidents for the quarter, or if there were systemic issues. In column 2, document the reason for your analysis, then in the last column, describe specifically what occurred this quarter.

Analysis:						
	Item:	Check all reasons for the additional analysis:		If checked, explain reason(s):		
	1		There were incidents for the quarter.			
	2		There were systemic issues.			

Fill in the shaded sections with the number of GER events to complete your analysis:

of these reports were turned over to APS, and not investigated internally. This was due
to
 complaints were investigated internally.
were found to be unsubstantiated for abuse/neglect.
were found to be substantiated abuse.
were found to be substantiated neglect.
were found to be substantiated exploitation.
Appropriate personnel action, including
was taken in all substantiated cases.
were reported appropriately.
were investigated properly.

Action Plan to address Incident Reduction or Systemic patterns:

Explain, in detail, action plans that will be taken or already taken to address incidents for the participant or provider, or list why additional action plans should not be implemented to address the analysis of the incidents:

F. Deaths: Include additional analysis if there were any incidents for the quarter, or if there were systemic issues. In column 2, document the reason for your analysis, then in the last column, describe specifically what occurred this quarter.

Analysis:						
Item:	Ch	eck all reasons for the additional analysis:	If checked, explain reason(s):			
1		There were incidents for the quarter.				
2		There were systemic issues.				

Fill in the shaded sections with the number of GER events to complete your analysis:

deaths were investigated internally.
deaths were reported to DHHS.
deaths were investigated by DPH.
deaths were reported appropriately.
were found to be substantiated abuse.
were found to be substantiated neglect.

Action Plan to address Incident Reduction or Systemic patterns:

Explain, in detail, action plans that will be taken or already taken to address incidents for the participant or provider, or list why additional action plans should not be implemented to address the analysis of the incidents:

G. Emergency Safety Intervention Incidents: include additional analysis if there were any incidents for the quarter, or if there were systemic issues.

Analysis:						
Item:	Ch	eck all reasons for the additional analysis:	If checked, explain reason(s):			
1		There were incidents for the quarter.				
2		There were systemic issues.				

Fill in the shaded sections with the number of GER events to complete your analysis:

of the interventions were approved.
of the interventions were reported as abuse or neglect.
injuries related to Emergency Safety Interventions occurred.
of the interventions were part of a safety plan.
of the interventions were unplanned and not part of a safety plan.

Action Plan to address Incident Reduction or Systemic patterns:

H. Restraint Other GER Incidents: Include additional analysis if there were any incidents for the quarter, or if there were systemic issues.

Analysis:				
Item:	Check all reasons for the additional analysis:		If checked, explain reason(s):	
1		There were incidents for the quarter.		
2		There were systemic issues.		

Fill in the shaded sections with the number of GER events to complete your analysis:

of the restraint incidents involved the use of chemical restraint,		
of the restraint incidents involved the use of mechanical restraint,		
of the restraint incidents involved the use of physical restraint, and		
of the restraint incidents involved the use of		
Describe:		
of the interventions were reported as abuse or neglect.		
of the interventions reported as abuse or neglect were investigated in		
accordance with 175 Nebraska Administrative Code 19-006.02#6.		
injuries related to Restraint occurred.		

Action Plan to address Incident Reduction or Systemic patterns:

Explain, in detail, action plans that will be taken or already taken to address incidents for the participant or provider, or list why additional action plans should not be implemented to address the analysis of the incidents:

I. Hospital Incidents: Include additional analysis if there were eleven or more incidents for the quarter, a participant had three or more incidents, this quarter's total exceeded the prior provider or participant total, or if there were systemic issues. In column 2, document the reason for your analysis, then in the last column, describe specifically what occurred this quarter.

Analysis:					
Iter	m:	Check all reasons for the additional analysis:		If checked, explain reason(s):	
1		There were eleven or more incidents for			
			the quarter.		
2			A participant had three or more incidents.		
3			This quarter's total exceeded the prior		
			provider or participant total.		
4			There were systemic issues.		

Fill in the shaded sections with the number of GER events to complete your analysis:

	of the admission incidents were for mental health reasons.		
	of the admission incidents were for physical health hospital admissions		
	incidents.		

Action Plan to address Incident Reduction or Systemic patterns:

J. High notification level injury incidents: Include additional analysis if there were sixteen or more incidents for the quarter, a participant had four or more incidents, this quarter's total exceeded the prior provider or participant total, or if there were systemic issues. In column 2, document the reason for your analysis, then in the last column, describe specifically what occurred this quarter.

Item:	Item: Check all reasons for the additional analysis: If checked, explain reason(s):				
1		There were sixteen or more incidents for			
		the quarter.			
2		A participant had four or more incidents.			
3		This quarter's total exceeded the prior			
		provider or participant total.			
4		There were systemic issues.			

After clicking on the incident entry number for the quarter within the spreadsheet, see step 23, review the injury type, injury cause, injury severity columns and fill in the shaded sections with the number of GER events:

of these injuries required no treatment,		
of them were minor, requiring basic first aid,		
of them were moderate, requiring nurse or physician treatment. Finally,		
of the injuries were severe, requiring an emergency room visit, with or		
without admission.		
injuries were related to emergency safety interventions,		
were of unknown origin, and		
injuries were due to displacement due to fires.		
injuries required medical attention to staff persons and others resulting from		
the behavior of a participant.		
The leading causes of injuries were		

Action Plan to address Incident Reduction or Systemic patterns:

Analysis:

A secolarization

Explain, in detail, action plans that will be taken or already taken to address incidents for the participant or provider, or list why additional action plans should not be implemented to address the analysis of the incidents:

K. Falls with injury: Include additional analysis if a participant had two or more incidents, this quarter's total exceeded the prior provider or participant total, or if there were systemic issues. In column 2, document the reason for your analysis, then in the last column, describe specifically what occurred this quarter.

Analysis:				
Item:	Check all reasons for the additional analysis:		If checked, explain reason(s):	
1		A participant had two or more incidents.		
2		This quarter's total exceeded the prior		
		provider or participant total.		
3		There were systemic issues.		

After clicking on the incident entry number for the quarter within the spreadsheet, see step 23, review the injury type, injury cause, injury severity columns and fill in the shaded sections with the number of GER events:

falls with injury occurred this quarter.		
required no treatment.		
of these injuries required minor first aid,		
were moderate, requiring nurse or physician treatment.		
were severe, requiring hospital/ER treatment.		

Action Plan to address Incident Reduction or Systemic patterns:

Explain, in detail, action plans that will be taken or already taken to address incidents for the participant or provider, or list why additional action plans should not be implemented to address the analysis of the incidents:

L. Law enforcement incidents: Include additional analysis if there were any incidents for the quarter, a participant had six or more incidents, this quarter's total exceeded prior provider or participant total/averages, or if there were systemic issues. In column 2, document the reason for your analysis, then in the last column, describe specifically what occurred this quarter.

Analysis:					
Item:	Che	eck all reasons for the additional analysis:	If checked, explain reason(s):		
1		There were incidents for the quarter.			
2		A participant had six or more incidents.			
3		This quarter's total exceeded the prior			
		provider or participant total.			
4		There were systemic issues.			

After clicking on the incident entry number for the quarter within the spreadsheet, see step 23, review the other summary and what happened before incident columns and fill in the shaded sections with the number of GER events:

law enforcement events occurred this this quarter.	
participants were involved with the law enforcement events this quarter.	
law enforcement contact incidents were called in by the participant,	
were called in by the provider, and	
were called by someone from the community.	

Action Plan to address Incident Reduction or Systemic patterns:

Explain, in detail, action plans that will be taken or already taken to address incidents for the participant or provider, or list why additional action plans should not be implemented to address the analysis of the incidents:

M. Medication error incidents: Include additional analysis if there were two or more incidents for the quarter, or if there were systemic issues. In column 2, document the reason for your analysis, then in the last column, describe specifically what occurred this quarter.

Analysis:					
Item:	Che	eck all reasons for the additional analysis:	If checked, explain reason(s):		
1		There were two or more incidents for the			
		quarter.			
2		There were systemic issues.			

Fill in the shaded sections with the number of GER events to complete your analysis:

	high notification level medication error incidents occurred this quarter.				
medication errors resulted in injury,					
	resulted in serious illness, and				
	resulted in hospitalization.				

Action Plan to address Incident Reduction or Systemic patterns:

Explain, in detail, action plans that will be taken or already taken to address incidents for the participant or provider, or list why additional action plans should not be implemented to address the analysis of the incidents:

N. Possible criminal activity Incidents: Include additional analysis if there were any incidents for the quarter, a participant had two or more incidents, this quarter's total exceeded prior provider or participant total/averages, or if there were systemic issues. In column 2, document the reason for your analysis, then in the last column, describe specifically what occurred this quarter.

Item:	Item: Check all reasons for the additional analysis:		If checked, explain reason(s):
1		There were incidents for the quarter.	
2		A participant had two or more incidents.	
3		This quarter's total exceeded the prior	
		provider or participant total.	
4		There were systemic issues.	

Fill in the shaded sections with the number of GER events to complete your analysis:

Analysis:*Include analysis if any items in column 2 of the table below are checked:

	participants were involved in criminal involvement incidents this quarter.		
	provider employees were involved in criminal involvement incidents this		
quarter.			
	other people were suspected of engaging in criminal activity involving		
	participants.		

Action Plan to address Incident Reduction or Systemic patterns:

O. Property damage high notification incidents: Include additional analysis if there were three or more incidents for the quarter, a participant had five or more incidents, this quarter's total exceeded the prior provider or participant total, or if there were systemic issues. In column 2, document the reason for your analysis, then in the last column, describe specifically what occurred this quarter.

Analysis: *Include analysis if any items in column 2 of the table below are checked:				
Item:	Che	eck all reasons for the additional analysis:	If checked, explain reason(s):	
1	There were three or more incidents for			
		the quarter.		
2		A participant had five or more incidents.		
3		This quarter's total exceeded the prior		
		provider or participant total.		
4		There were systemic issues.		

Fill in the shaded sections with the number of GER events to complete your analysis:

High notification property damage incidents caused by participants occurred this quarter.
 High notification property damage incidents caused by staff occurred this quarter.

Action Plan to address Incident Reduction or Systemic patterns:

Explain, in detail, action plans that will be taken or already taken to address incidents for the participant or provider, or list why additional action plans should not be implemented to address the analysis of the incidents:

P. Seizure high notification incidents: Include additional analysis if there were two or more incidents for the quarter, or if there were systemic issues. In column 2, document the reason for your analysis, then in the last column, describe specifically what occurred this quarter.

Analysis: *Include analysis if any items in column 2 of the table below are checked:				
Item:	Check all reasons for the additional analysis:		If checked, explain reason(s):	
1		There were two or more incidents for the		
		quarter.		
2		There were systemic issues.		

Fill in the shaded sections with the number of GER events to complete your analysis:

high notification seizure incidents occurred this guarter.

resulted in hospitalizations.

Action Plan to address Incident Reduction or Systemic patterns:

Explain, in detail, action plans that will be taken or already taken to address incidents for the participant or provider, or list why additional action plans should not be implemented to address the analysis of the incidents:

Q. Serious illness incidents: Include additional analysis if there were any incidents for the quarter, or if there were systemic issues. In column 2, document the reason for your analysis, then in the last column, describe specifically what occurred this quarter.

Analysis: *Include analysis if any items in column 2 of the table below are checked:					
Item:	Check all reasons for the additional analysis:		If checked, explain reason(s):		
1		There were incidents for the quarter.			
2		There were systemic issues.			

Fill in the shaded sections with the number of GER events to complete your analysis:

incidents were the result of medication errors.resulted in hospitalizations.

resulted in hospitalizations.

Action Plan to address Incident Reduction or Systemic patterns:

Explain, in detail, action plans that will be taken or already taken to address incidents for the participant or provider, or list why additional action plans should not be implemented to address the analysis of the incidents:

R. List any GER incidents not previously listed above. Include totals and any additional analysis. These need to be addressed in action plans since high notification was used for incidents not listed in the GER Instruction Guide Reportable Incident List.

Analysis:

Fill in the shaded sections with the number of GER events to complete your analysis:

	incidents were reported in the	Therap category. (Repeat as needed)
I	incidents were reported in the	Therap category. (Repeat as needed)
	incidents were reported in the	Therap category. (Repeat as needed)

Action Plan to address Incident Reduction or Systemic patterns:

Explain, in detail, action plans that will be taken or already taken to address incidents for the participant or provider, or list why additional action plans should not be implemented to address the analysis of the incidents:

S. Enter the number of participants with more than 4 high GERs.

Analysis:

Fill in the shaded sections with the number of GER events to complete your analysis:

Action Plan to address Incident Reduction or Systemic patterns:

Explain, in detail, action plans that will be taken or already taken to address incidents for the participant or provider, or list why additional action plans should not be implemented to address the analysis of the incidents:

T. Include any trends noted for the participants. Trends may include events occurring within multiple high notification GER categories or patterns over-lapping GER incident categories.

T. Fill in the shaded sections to complete your analysis:

Participant trends included...:

Analysis:

Action Plan to address Incident Reduction or Systemic patterns:

Explain, in detail, action plans that will be taken or already taken to address incidents for the

participant or provider, or list why additional action plans should not be implemented to address the analysis of the incidents:

- c. In Section 3, labeled Data Interpretation, complete the information as listed within the template. Fill in the shaded sections to complete your analysis:
- a. The overall incident Increase/Decrease is possibly due to
- b. Additional actions to address the overall incident increase are/are not needed because
- c. Reporting of incidents to provider management, the participant, family member/legal representative (As appropriate), the Service Coordinator, CPS/APS and Law Enforcement as appropriate was completed properly and timely for of GER incidents.
- d. GERs were approved properly and timely, based on the Report Date and Approve Date Columns of the Excel GER Management Summary Report, for of GER incidents.
- e. Notification levels for GERs were initially completed properly for ______ of GERs.
- f. GERs were completed, based on the Event Date and Report Date Columns of the Excel GER Management Summary Report, within required timelines for ______ of GER incidents.
- g. Corrective actions, based on the Corrective Action Taken and Plan of Future Action Columns of the Excel GER Management Summary Report were taken for of GER incidents.

Action Plan to address Incident Reduction or Systemic patterns:

- d. Sign or list the name(s) and title(s) of those completing the report.
- e. When finished, e-mail a PDF version or scan a copy of your Provider Report to DHHS.DDCBSQI@nebraska.gov

Quarter:	Quarter Data:	Quarterly Report Due Date:
1 st Quarter	January – March	April 30 th
2 nd Quarter	April – June	July 30 th
3 rd Quarter	July – September	October 30 th
4 th Quarter	October - December	January 30 th